

Frédéric LE ROY Joël CHAMPEAU



## A MODEL BASED METHODOLOGY FOR SCA WAVEFORM DESIGN ENHANCING PORTABILITY

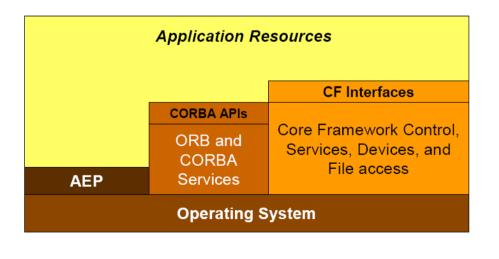
#### APPLICATION TO THE FM3TR WAVEFORM APPLICATION

Ecole Nationale Supérieure de Techniques Avancées Bretagne - 2011

## **STUDY CONTEXT**



- Military SDR context
  - JTRS standard
    - SCA 2.2
    - SCA Next proposal
  - ESSOR EDA project
- SCA Software content





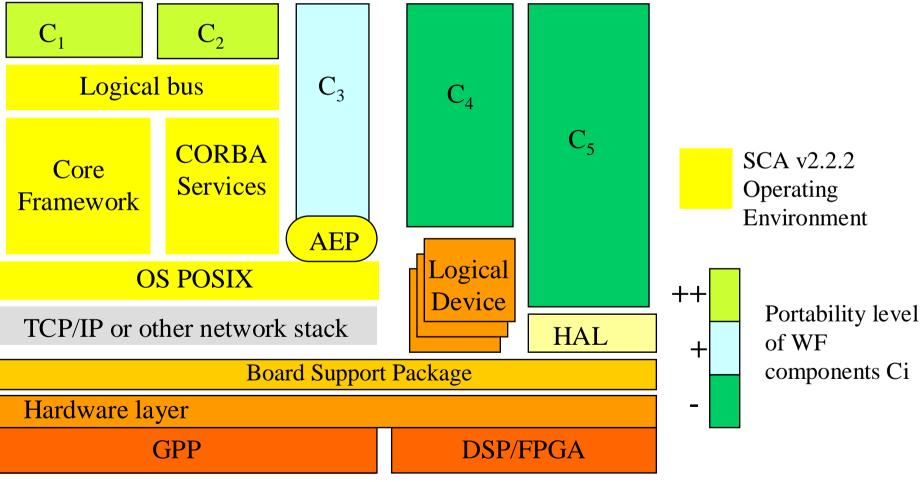




#### SCA Specifications: Operational Environment Architecture



• Different levels of code portability over heterogeneous hardware



WInnComm'11 - 18/05/2011 - 3

## **PROJECT GOALS**

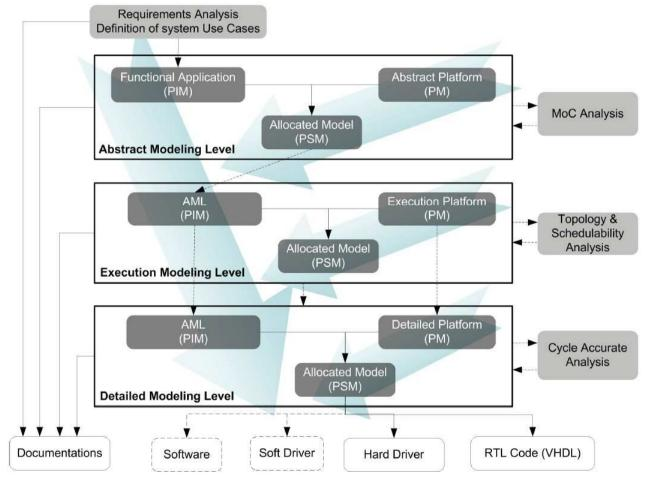


- Use Model Driven Architecture for waveform development.
- Why?
  - For CIM, PIM, PSM separation (portability)
    - System, functional, platform requirements
  - For model checking
    - Design rules, certification rules (standard), performance rules
  - For model transformation
    - Model browser
    - Model standardization to facilitate model exchange (re-use)
    - Code and documentation generation
    - Compute metric
  - For tool chain instrumentation
    - Automated processes

## **MoPCoM PROCESS**



 A methodology defined to develop SoC/SoPC applications based on UML and MDD



WInnComm'11 - 18/05/2011 - 5

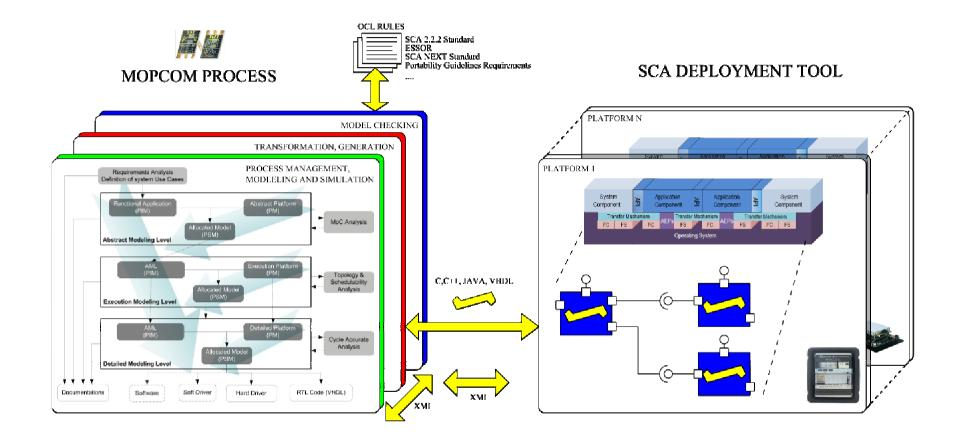
# MoPCoM PROCESS



- A structured iterative process of modeling :
  - <u>The Abstract Modeling Level (AML)</u> is intended to provide the description of the expected level of concurrency and pipeline through the mapping of functional blocks onto a virtual execution platform,
  - <u>The Execution Modeling Level (EML)</u> is intended to provide a generic platform defined in term of execution, communication or storage nodes in order to proceed to coarse grain analysis,
  - <u>The Detailed Modeling Level (DML)</u> is intended to provide a detailed description of the platform in order to proceed to fine grained analysis. It allows RTL code generation for harware (VHDL) and software (C) parts including glue logic (drivers)."

## **MoPCom PROCESS BASED**





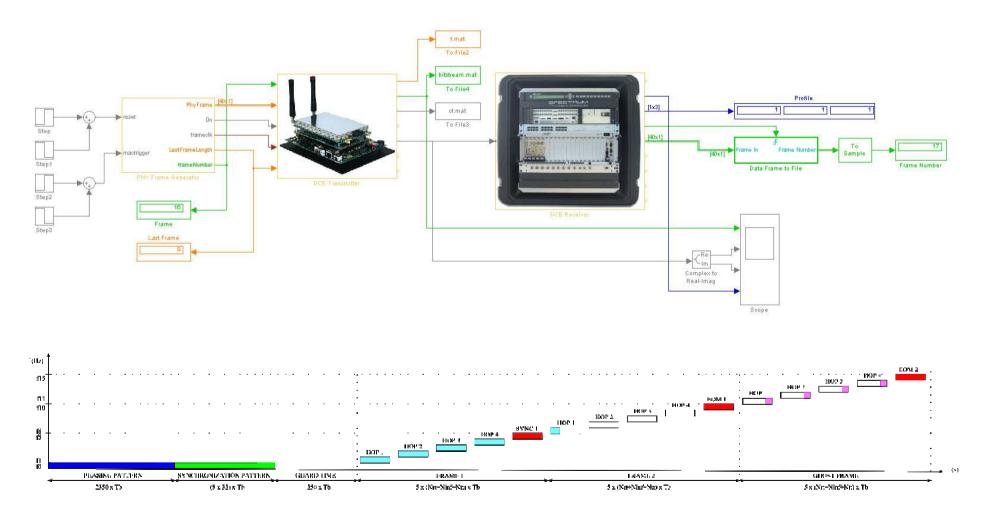
## **MoPCom PROCESS BASED**



- Tool chain
  - SCA specific tool
    - Deployment process
      - Components instantiations and configuration
      - Port connections and mappings
  - MoPCom process tool
    - PIM modeling by UML modeler
    - Design checking, standard checking by model checker
    - SystemC generation by code generator for simulation purpose
- Model import or export by XMI

### FM<sup>3</sup>TR CASE STUDY





WInnComm'11 - 18/05/2011 - 9

## FM<sup>3</sup>TR CASE STUDY



- Experiments feedback
  - Simulink model
    - Can produceTest vector for layer 1 of OSI model
    - Difficult to model waveform over layer 1
      - Simulink MoC model can't be configure (SDF, Kahn, CSP, ...)
    - Difficult to generate C with RTW with our model
      - Simulation engine configuration (Variable-set vs. Fixed-Step)
  - Waveform model
    - Must be executable on virtual platform before deployment
      - Difficult to maintain virtual platform
        - » Code generation



- Model Based methodology to enhance waveform portability
- An ongoing project :
  - Waveform Model browser (under construction)
  - Design rules, standard rules (under formalization)
  - Portability metrics (under definition)



#### Thank you for your attention !

#### Questions ?

#### Comments ?

WInnComm'11 - 18/05/2011 - 12